

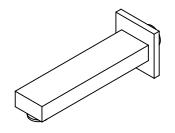
Morro Bay™

WALL TUB SPOUT

TS-77-77

Features

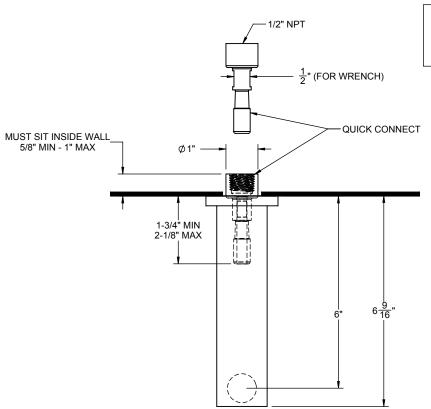
- 6" wall to center
- Max flow rate: 10gpm (37.8 L/min)
- Quick connect
- For use with StyleTherm, 3-VR or 2-VR valves
- All brass construction
- Over 30 finishes including 15 PVD finishes



Codes/Standards Applicable

Product meets or exceeds the following:

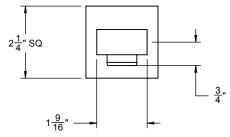
ASME A112.18.1/CSA B125.1



 THROUGH-HOLE SPECIFICATIONS

 MIN
 RECOMENDED
 MAX

 Ø 1"
 Ø 1-3/8"
 Ø 1-9/16"



SPECIFICATIONS SUBJECT TO CHANGE WITHOUT NOTICE

ALL DIMENSIONS SHOWN TO NEAREST 1/16"