

<u>Avalon</u>™

Single Handle Lavatory Wall Faucet Trim Only

Features

- Available in 28 finishes including 13 PVD finishes
- All brass construction
- Single handle allows for volume & temperature control at any position
- 1.2gpm (4.5 L/min) max flow rate
- Rough valve (SHV-R) sold separately

Codes/Standards Applicable

Product meets or exceeds the following:

- ASME A112.18.1/CSA B125.1
- NSF 61, NSF 372, CEC & DOE
- EPA WaterSense
- Commonwealth of MA
- ADA compliant



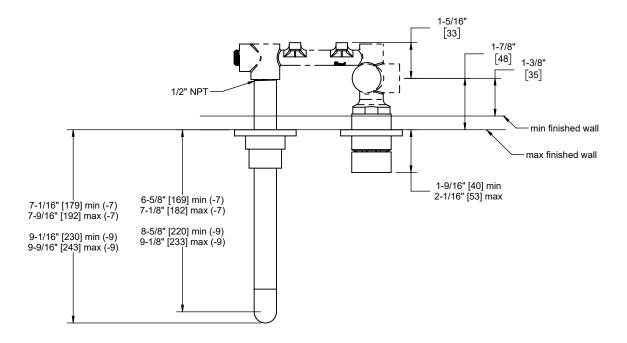
TO-V6201-7-SN shown



TO-V6201-7

TO-V6201-9



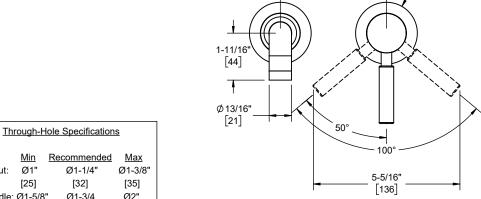


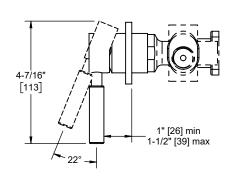
3-7/8"

98

2X Ø 2-1/4"

57





<u>Min</u> Recommended Ø1-1/4" Spout: Ø1' [25] [32] Handle: Ø1-5/8' Ø1-3/4 Ø2" [41] [44] [51]

Specifications subject to change without notice

Dimensions are inches, rounded to 1/16" [Dimensions in brackets are mm, rounded to 1mm]