



**TO-PB2L-65** 

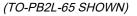
**TO-PB2L-66** 

## Pressure Balance Trim Only - Integral Dual Non-Shared Outlet

## **Features**

- Available in 28 finishes including 13 PVD finishes
- · All brass construction
- Controls two independent outlet devices (e.g. tub/shower or shower/handshower)
- Single-handle with markings for dual outlets
- · screwless faceplate
- 7-1/4" round faceplate





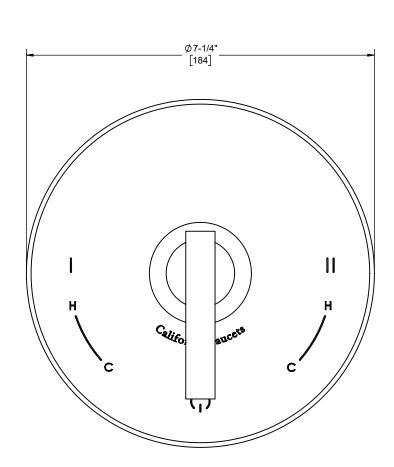
(TO-PB2L-66 SHOWN)

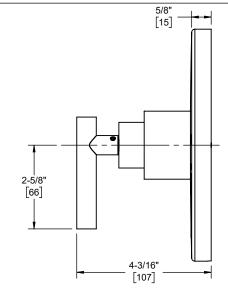


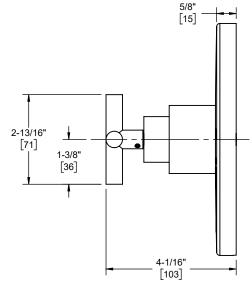
## Codes/Standards

Product meets or exceeds the following:

- ASME A112.18.1/CSA B125.1
- ASSE 1016







Dimensions are inches, rounded to 1/16" [Dimensions in brackets are mm, rounded to 1mm]

Specifications subject to change without notice