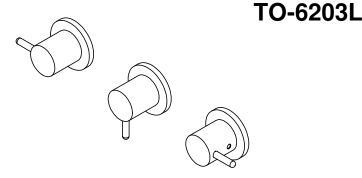


THREE HANDLE TUB & SHOWER TRIM

Features

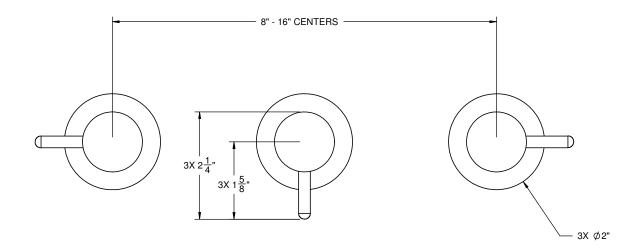
- Less head, arm, flange, and spout Requires rough-in (3-VR) sold separately Solid brass construction
- Over 30 finishes including 15 PVD finishes

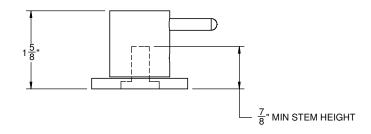


Codes/Standards

Product meets or exceeds the following:
• ASME A112.18.1/CSA B125.1

- ADA compliant





THRU HOLE SEPCIFICATIONS

RECOMMENDED MIN VALVE: Ø11/16" 1-1/4"