

TUB FILLER

California Faucets®

ROUGH VALVE FOR SINGLE-HOLE FLOOR MOUNT TUB FILLER

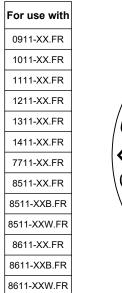
Features

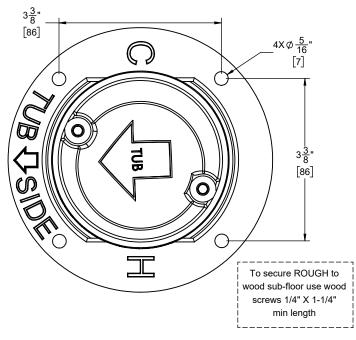
- Forged rough provides solid support for installation in concrete or wood subflooring ϕ 5-1/2" [140] rigid base with pre-drilled screw holes to mount to underlying concrete & wood framing 1/2" NPT female inlets
- Includeds mudguard & test plug

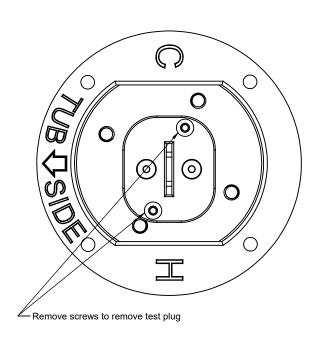
9511

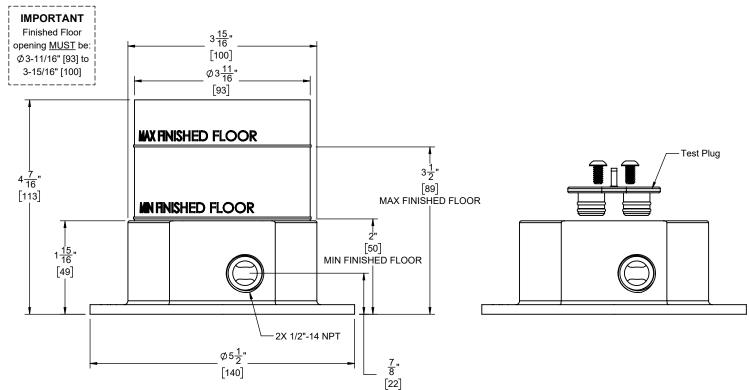
Codes/Standards Applicable

Meets or Exceeds the following:
• ASME A112.18.1/CSA B125.1









SPECIFICATIONS SUBJECT TO CHANGE WITHOUT NOTICE

ALL DIMENSIONS SHOWN TO NEAREST 1/16" [ALL DIMENSIONS SHOWN TO NEAREST 1MM]